

Monthly Overdose Surveillance - Public Update

Release Date: May 2020

This **monthly** update summarizes data on illegal drug overdoses reported to Island Health. Unless otherwise specified, data are presented for the Island Health region overall. How up to date the data are varies by source. Notes on data sources are provided on page 9. Symbols used on this page include: higher than (\uparrow), lower than (\downarrow), and similar to (\sim).

Coroners Service



18 Deaths (March 2020) (113 in BC)

↑ the 12 Month Moving Average (13 Deaths)

55% of deaths occurred in **private residences** (2020 Year to date)

82% were male (2020 Year to Date)

Data Available to: March 2020

Page: 2





92 Overdoses Seen at EDs (April 2020) ~ the 12 Month Moving Average (90 Overdoses)

77% were male (2020 Year to date)

Data Available to: April 2020

Page: 3

Supervised Consumption Services (SCS) & Overdose Prevention Services (OPS)



5,826 visits (April 2020) **23** Overdoses Survived Inside SCS & OPS Sites (April 2020)

↓ the 12 Month Moving Average (33 Overdoses)
79% were male (2020 Year to date)

Data Available to: April 2020

Pages: 4-5



BC Emergency Health Services (BCEHS)

167 Overdoses Attended by BCEHS Paramedics (January 2020)

∼ the 12 Month Moving Average (170 Overdoses)

72% were **male** (2020 Year to date)

Data Available to: January 2020

Page: 6



Take Home Naloxone (THN)

641 THN Kits Distributed (October 2019)

Data Available to: October 2019 (Kits) & February 2020

(Sites) Page: 7



Opioid Agonist Therapy (OAT)

70 New & **4,444** Active Clients (February 2020) **16** New & **292** Active Prescribers (February 2020)

Data Available to: February 2020

Page: 8

Notes on Data Sources

Page: 9



Figure 1 Number of Illicit Drug Toxicity Deaths by Month March 2020 and Previous 23 Months

■ Island Health 2019 2020 30 23 # Deaths 20 18 19 15 15 14 12 10 Oct Nov Dec Jan Feb Apr May Jul Aug Oct Dec Feb Mar Apr May Jun Jul Aug Sep Jun Sep Nov Jan Month of Date Of Death

Figure 2 Illicit Drug Toxicity Deaths by Location* Year to Date (March 2020)

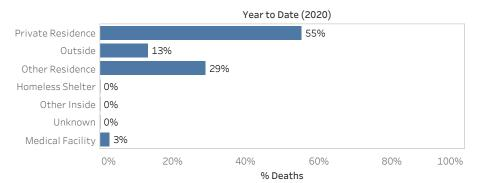



Table 1 Sex and Age of Individuals Who Died Following Illicit Drug Toxicity Year to Date (March 2020)





 $For most recent BC Coroners Service \ public report \ on Illicit \ Drug \ Toxicity \ Deaths \ in \ BC see: \\ \underline{https://www2.gov.bc.ca/gov/content/life-events/death/coroners-service/statistical-reports}$

*Private Residence - Driveways, garages, trailer homes, retirement/senior residence, and private residence; Other Residence - Hotels, motels, rooming houses, halfway homes, safe house and social housing; Other Inside - Facilities, occupational sites, public buildings and businesses; and Outside - Vehicles, streets, sidewalks, parking lots, public parks, wooded areas and campgrounds; Medical Facility - Hospital, hospital: emergency, and specialized care: mental.

https://www.islandhealth.ca/overdose

Emergency Departments (ED)

Figure 3 Number of Suspected Opioid-Associated Overdoses Seen at Island Health EDs by Month April 2020 and Previous 23 Months

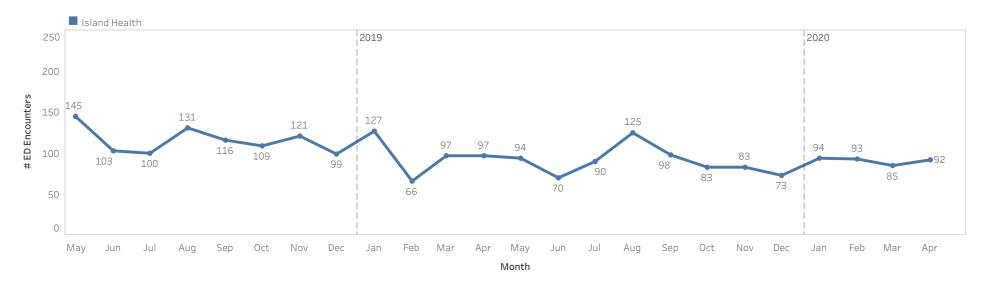


Figure 4 Location Where Clients Went After ED Visit Year to Date (April 2020)

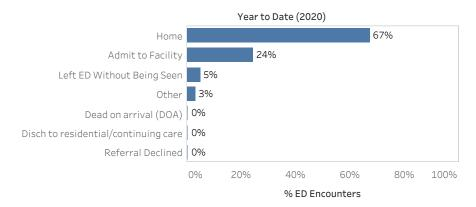


Table 2 Gender and Age of Individuals Seen at EDs Following Suspected Opioid-Associated Overdose Year to Date (April 2020)

\bigcirc	\bigcirc	ŵ	ń	Ť
Male	Female	<19	19 - 39	40+
281 (77%)	83 (23%)	13 (4%)	191 (53%)	156 (43%)





Supervised Consumption Services (SCS) & Overdose Prevention Services (OPS) Visits

Figure 5 Number of Reported Visits to Supervised Consumption Services (SCS) Sites & Overdose Prevention Services (OPS) Sites by Month (all sites combined)

April 2020 and Previous 23 Months

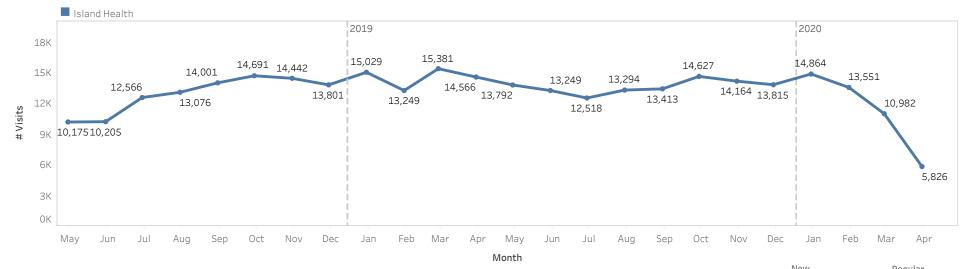


Table 3 Number of Reported Visits, New Clients, and Return Visits to the Supervised Consumption Services (SCS) Sites & Overdose Prevention Services (OPS)

April 2020, Year to Date, and Total Visits to Date

April		Year	to Date (2	(020)	Tota	al Visits to	Date	
New Return Clients Visits	Total Visits	New Clients	Return Visits	Total Visits	New Clients	Return Visits	Total Visits	
74 5,767	5,826	192	45,046	45,223	4,770	421,294	426,051	

			Site	Opened	Days of Operation	New Pandemic Hours	Regular Hours of Operation
		CS	Portland Hotel Society (Victoria)		M - Su	10 AM - 10 PM	10 AM - 10 PM
		S	The Harbour (Victoria)	18-Jun-18	M - Su	10 AM - 5 PM (Mobile)	6:30 AM - 8 PM
			AVI Victoria	16-Jan-17	W-F	12 PM - 4 PM (Mobile)	3 PM - 10 PM
	South		Our Place (Victoria)	20-Dec-16	CLOSED	CLOSED	CLOSED
	, j	w	Rock Bay Landing (Victoria)	01-Feb-17	M - Su	8 AM - 6 PM (Public)	8 AM - 6 PM (Public)
		OPS				7 AM - 9 PM (Residents)	7 AM - 9 PM (Residents)
			Arena (Victoria)	11-May-20	M - Su	12 PM - 9 PM (Residents)	
_			Travel Lodge Victoria)	11-May-20	M - Su	9 AM - 9 PM (Residents)	
HSDA	_						
Ï	Central	PS	CMHA Wesley St. (Nanaimo)	31-Jan-17	M - Su	11 AM - 8:30 PM	10:30 AM - MIDNIGHT
	en	ō	Cowichan (Duncan)	11-Sep-17	M - Su	1 PM - 7 PM	1 PM - 7 PM
	ŭ		Port Alberni	01-May-17	M - Su	8 AM - 4 PM	8 AM - 4 PM
			AVI Campbell River*	15-May-17	M - Th	9AM - 11:30 AM & 1 - 3:30 PM	9AM - 11:30 AM & 1 - 3:30 PM
			Avi campbell Rivel	15-IVIdy-17	F-Su	11 AM - 3 PM	11 AM - 3 PM
	두	PS			STATS	11 AW - 3 PW	11 AM - 3 PM
	North	9	AVI Courtenay	27-Mar-17	M - Th	9AM - 11:30 AM & 1 - 3:30 PM	9AM - 11:30 AM & 1 - 3:30 PM
			,	~/-ivid1=1/	F - Su	11 AM - 2:30 PM	11 AM - 2:30 PM
					STATS	11 AM - 2:30 PM	11 AM - 2:30 PM

^{*}Campbell River opens from 9:00AM to 8:00PM each Wednesday income assistance cheques are issued



Supervised Consumption Services (SCS) & Overdose Prevention Services (OPS) Overdoses

Figure 6 Number of Reported Overdoses Inside Supervised Consumption Services (SCS) Sites & Overdose Prevention Services (OPS) Sites by Month (all sites combined)

April 2020 and Previous 19 Months

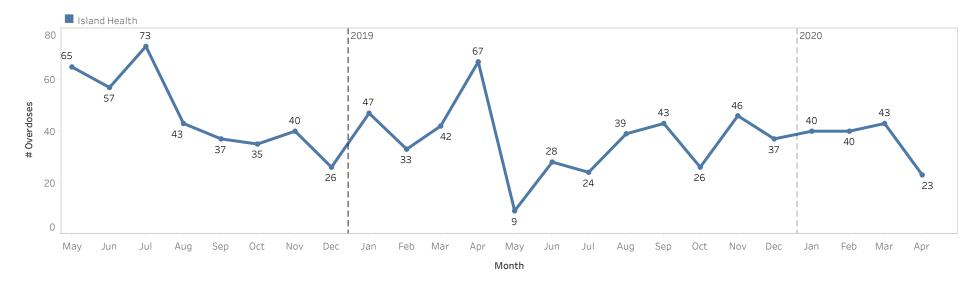


Table 4 Number of Overdoses **Inside** Supervised Consumption Services (SCS)
Sites & Overdose Prevention Services (OPS) Sites
April 2020, Year to Date, and Overdoses to Date

April	Year to Date (2020)	Total Overdoses to Date
23	146	1,606

Table 5 Gender and Age of Overdose Cases Inside Supervised Consumption Services (SCS) Sites & Overdose Prevention Services (OPS) Sites Year to Date (April 2020)

Male	Female	1 9	19-39	1 0 +
110	30	2 (1%)	88	55
(79%)	(21%)		(61%)	(38%)



BC Emergency Health Services (BCEHS)

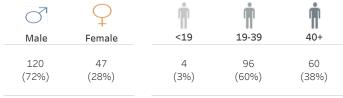
Figure 7 Number of Overdoses Attended by BCEHS Paramedics January 2020 and Previous 23 Months



Figure 8 Location of Pick-Up by BCEHS Paramedics and Proportion Transported to EDs

Year to Date (January 2020) Year to Date (2020) Year to Date (2020) Private Residence 46% 19% Public Space / Street 54 (32%) 19% Residental Institute Healthcare Facility Other Building 113 (68%)Other Location Not Provided 0% 0% 10% 20% 30% 40% 50% No Yes % Overdoses

Table 6 Gender and Age of Overdose Cases Attended by BCEHS Paramedics Year to Date (January 2020)





Take Home Naloxone (THN)

Figure 7 Number of THN Kits Distributed by Island Health and Health Service Delivery Area (HSDA) October 2019 and Previous 23 Months

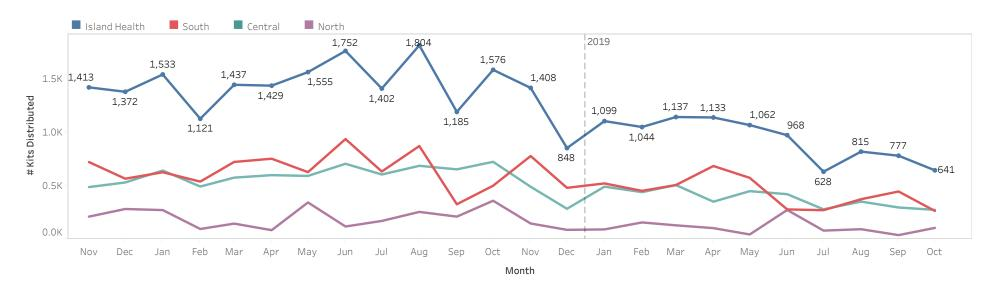


Figure 8 THN Sites by HSDA

New Active Sites in February 2020 (Total Active Sites to Date)

Figure 9 Number of THN Kits Distributed by HSDA Kits Distributed in October 2019 (Total Kits to Date)

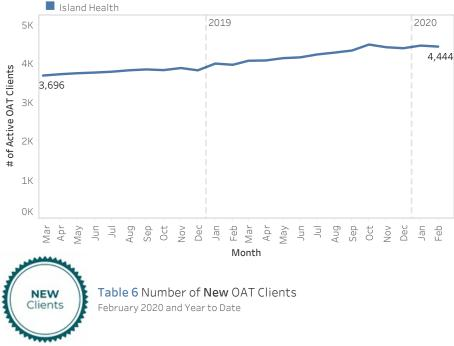




Opioid Agonist Therapy (OAT)*

Figure 10 Number of Active OAT Clients

February 2020 and Previous 23 Months

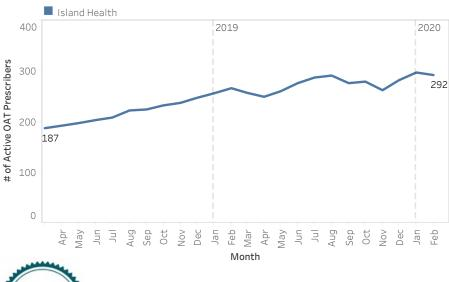


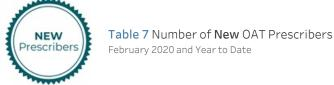
 February
 Year to Date (2020)

 70
 135

Figure 11 Number of Active OAT Prescribers

February 2020 and Previous 23 Months





February	Year to Date (2020)
16	31

^{*}Methadone, buprenorphine/naloxone and sustained release oral morphine, diacetylmorphine, and hydromorphone

Definitions:

Active OAT Clients have been dispensed an OAT that drug at least once in a given month.

New OAT Clients have been dispensed an OAT drug in a given month AND they have no prior PharmaNet record for that drug.

Active OAT Prescribers have at least one client who has filled an OAT prescription in a given month.

New OAT Prescribers have at least one client who has filled an OAT prescription in a given month AND the prescriber has not prescribed that drug type in the past.



Notes on Data Sources



Coroners Service

• Illicit drug toxicity deaths (terminology as used by the BC Coroners Service Report) reported by the Coroner include overdoses involving street drugs (heroin, cocaine, MDMA, methamphetamine, etc.), medications not prescribed to the deceased, combinations of the above, with prescribed medications, and those overdoses where the origin of the drug is unknown. Both open and closed cases are included. The BC Coroners Service report can be found here:

https://www2.gov.bc.ca/gov/content/life-events/death/coroners-service/statistical-reports

• Location descriptions for Figure 2 (Page 2). Private Residence - Driveways, garages, trailer homes, retirement/senior residence, and private residence; Other Residence - Hotels, motels, rooming houses, halfway homes, safe house and social housing; Other Inside - Facilities, occupational sites, public buildings and businesses; and Outside - Vehicles, streets, sidewalks, parking lots, public parks, wooded areas and campgrounds; Medical Facility - Hospital, hospital: emergency, and specialized care: mental.



Emergency Departments (ED)

- Figure 3 includes both Cerner FirstNet and Non-FirstNet facilities (13 sites).
- Table 2 and figure 4 include Cerner FirstNet facilities only (8 sites). Overdoses for Cerner FirstNet sites are identified using a syndromic surveillance algorithm. The algorithm is based on key word searches within the Chief Complaint/Mechanism of Injury, CEDIS Presenting Complaint or Visit Reason data fields.
- Cerner FirstNet facilities are as follows: Campbell River Hospital, Cowichan District Hospital, Comox Valley Hospital, Nanaimo Regional General Hospital, Royal Jubilee Hospital, Saanich Peninsula Hospital, Victoria General Hospital, and West Coast General Hospital.



Supervised Consumption Services (SCS) and Overdose Prevention Services (OPS)

- Visits and overdoses are reported by Supervised Consumption Services (SCS) sites and Overdose Prevention Services (OPS) sites on a weekly basis.
- Days and hours of operation vary across the 9 sites in operation. The Harbour opened June 18, 2018. Our Place closed July 6, 2018.



BC Emergency Health Services (BCEHS)

- BCCDC provides data on ambulance attended illegal drug overdose events as recorded in the BC Ambulance Service PCR data with paramedic information suggesting illegal drug overdose. There is an inherent data entry delay by several months. Most recent month shown may be an underestimate.
- The case definition was revised May 2019: In PCIS, overdose cases are identified based on naloxone administration OR paramedic impression codes 'Recreational Drug Overdose' AND CARDs 9 [cardiac or respiratory arrest], 23 [overdose/ingestion poisoning], 26 [sick] or 31 [unconscious]), OR impression code: 'Cardiac Arrest: Treated' AND CARD 23 [overdose/ingestion poisoning]. In SIREN, overdose cases are identified based on naloxone administration OR impression code: 'Opioid Related', 'Opioid Related', Overdose', OR impression code: 'Cardiac Arrest' AND CARD 23 [overdose/ingestion poisoning].



Take Home Naloxone (THN)

- The Provinvial Take Home Naloxone program began in August, 2012
- A site is considered active if registered in and approved by the BC Naloxone Program. Sites are excluded from the count if designated as inactive by the program or if the site closes permanently for other reasons.
- THN sites are expected to return distribution records on a regular basis. Distribution numbers represent the number of kits distributed according to records returned by THN sites.



Opioid Agonist Therapy

- Data from PharmaNet (BC Ministry of Health) is used to monitor uptake of OAT in British Columbia
- New OAT Clients: A client has been dispensed a drug in a given month AND they have no prior PharmaNet record for that drug.
- Active OAT Clients: A client is considered to be on a particular OAT drug when they have been dispensed that drug at least once in a given month. Data represents clients who filled prescriptions, not all clients who were written prescriptions.
- New OAT Prescribers: When at least one client has filled an OAT prescription in a given month AND the clinician has not prescribed that drug type in the past.
- Active OAT Prescribers: When at least one client has filled an OAT prescription in a given month.

For comparisons to other BC Regional Health Authorities see BC Centre for Disease Control Overdose Response Indicators:

http://www.bccdc.ca/health-professionals/data-reports/overdose-response-indicators

For reports relating to THN and FORB programs, including the BC CDC THN Annual Report 2018:

http://www.bccdc.ca/health-professionals/data-reports/harm-reduction-and-substance-use

https://www.islandhealth.ca/overdose