

### Monthly Overdose Surveillance - Public Update

Release Date: September 2019

This monthly update summarizes data on illegal drug overdoses reported to Island Health. Unless otherwise specified, data are presented for the Island Health region overall. How up to date the data are varies by source. Notes on data sources are provided on page 9. Symbols used on this page include: higher than  $(\uparrow)$ , lower than  $(\downarrow)$ , and similar to  $(\uparrow)$ .

### Coroners Service



**16** Deaths (June 2019) (73 in BC)

~ the 12 Month Moving Average (17 Deaths)

**65%** of deaths occurred in **private residences** (2019 Year to date)

76% were male (2019 Year to Date)

Data Available to: June 2019

Page: 2



### Emergency Departments (ED)

**125** Overdoses Seen at EDs (August 2019)
↑ the 12 Month Moving Average (**101** Overdoses) **69%** were **male** (2019 Year to date)

Data Available to: August 2019

Page: 3



## Supervised Consumption Services (SCS) & Overdose Prevention Services (OPS)

**13,294** visits (August 2019)

**39** Overdoses Survived Inside SCS & OPS Sites (August 2019)

∼ the 12 Month Moving Average (36 Overdoses)

**71%** were **male** (2019 Year to date)

Data Available to: August 2019

D----1 -

Pages: 4-5



### BC Emergency Health Services (BCEHS)

**138** Overdoses Attended by BCEHS Paramedics (June 2019)

↓ the 12 Month Moving Average (188 Overdoses)71% were male (2019 Year to date)

Data Available to: June 2019

Page: 6



### Take Home Naloxone (THN)

678 THN Kits Distributed (March 2019)

Data Available to: March 2019 (Kits) & August 2019

(Sites) Page: 7



### Opioid Agonist Therapy (OAT)

**83** New & **4,287** Active Clients (August 2019) **25** New & **291** Active Prescribers (August 2019)

Data Available to: August 2019

Page: 8

Notes on Data Sources

**Page:** 9



**Figure 1** Number of Illicit Drug Toxicity Deaths by Month June 2019 and Previous 23 Months

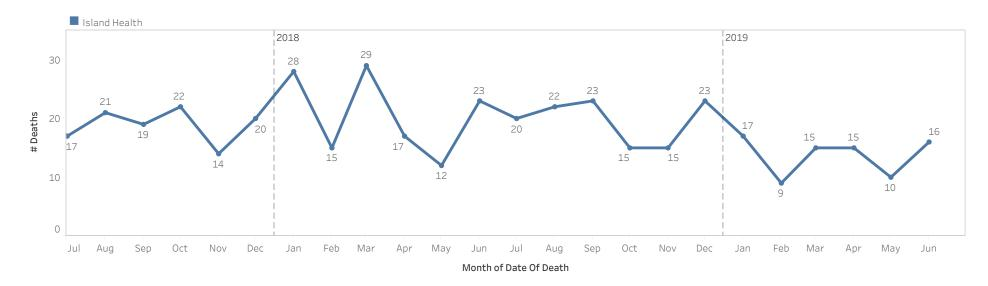
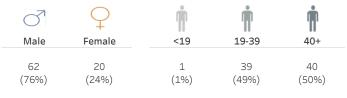
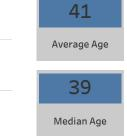


Figure 2 Illicit Drug Toxicity Deaths by Location\* Year to Date (June 2019)

Year to Date (2019) Private Residence 65% Outside 13% Other Residence Homeless Shelter 4% Medical Facility 4% Other Inside 2% Unknown 0% 0% 20% 40% 60% 80% 100% % Deaths

**Table 1** Sex and Age of Individuals Who Died Following Illicit Drug Toxicity Year to Date (June 2019)





For most recent BC Coroners Service public report on Illicit Drug Toxicity Deaths in BC see: https://www2.gov.bc.ca/gov/content/life-events/death/coroners-service/statistical-reports

https://www.islandhealth.ca/overdose

<sup>\*</sup>Private Residence - Driveways, garages, trailer homes, retirement/senior residence, and private residence; Other Residence - Hotels, motels, rooming houses, halfway homes, safe house and social housing; Other Inside - Facilities, occupational sites, public buildings and businesses; and Outside - Vehicles, streets, sidewalks, parking lots, public parks, wooded areas and campgrounds; Medical Facility - Hospital, hospital: emergency, and specialized care: mental.

# Emergency Departments (ED)

Figure 3 Number of Suspected Opioid-Associated Overdoses Seen at Island Health EDs by Month August 2019 and Previous 23 Months



Figure 4 Location Where Clients Went After ED Visit Year to Date (August 2019)

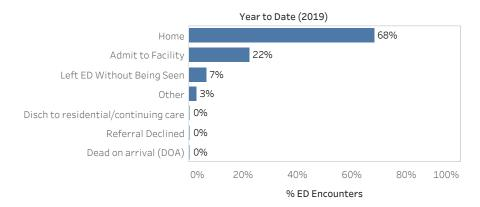


Table 2 Gender and Age of Individuals Seen at EDs Following Suspected Opioid-Associated Overdose Year to Date (August 2019)

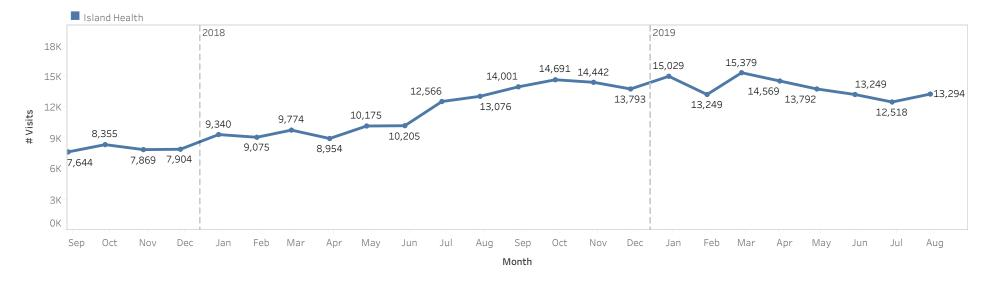
$\bigcirc$	$\bigcirc$	ń	ń	ń	45
Male	Female	<19	19 - 39	40+	Average Age
527 (69%)	238 (31%)	31 (4%)	431 (57%)	293 (39%)	
()	(==:=)	( )	(5.13)		36
					Median Age



### Supervised Consumption Services (SCS) & Overdose Prevention Services (OPS) Visits

Figure 5 Number of Reported Visits to Supervised Consumption Services (SCS) Sites & Overdose Prevention Services (OPS) Sites by Month (all sites combined)

August 2019 and Previous 23 Months



**Table 3** Number of Reported Visits, New Clients, and Return Visits to the Supervised Consumption Services (SCS) Sites & Overdose Prevention Services (OPS)

August 2019, Year to Date, and Total Visits to Date

August		Year	Year to Date (2019)			Total Visits to Date				
New Clients	Return Visits	Total Visits	New Clients	Return Visits	Total Visits		New Clients	Return Visits	Total Visits	
69	13,225	13,294	619	110,459	111,079		4,384	320,423	324,802	

		Site	Opened	Days of Operation	Hours of Operation
South	OPS SCS	Portland Hotel Society (Victoria) The Harbour (Victoria) AVI Victoria Our Place (Victoria) Rock Bay Landing (Victoria)	14-Dec-16 18-Jun-18 16-Jan-17 20-Dec-16 01-Feb-17	Monday to Sunday Monday to Sunday Monday to Sunday CLOSED Monday to Sunday	10 AM - 10 PM 6:30 AM - 8 PM 3 PM - 10 PM CLOSED 8 AM - 6 PM (Public) 7 AM - 9 PM (Residents)
Central	OPS	CMHA Wesley St. (Nanaimo) Cowichan (Duncan) Port Alberni	31-Jan-17 11-Sep-17 01-May-17	Monday to Sunday Monday to Sunday Monday to Sunday	10:30 AM - MIDNIGHT 1 PM - 7 PM 8 AM - 4 PM
North	OPS	AVI Campbell River*  AVI Courtenay	15-May-17 27-Mar-17	Monday to Thursday Friday to Sunday STATS Monday to Thursday Friday to Sunday STATS	9AM - 11:30 AM & 1 - 3:30 PM 11 AM - 3 PM 11 AM - 3 PM 9AM - 11:30 AM & 1 - 3:30 PM 11 AM - 2:30 PM 11 AM - 2:30 PM

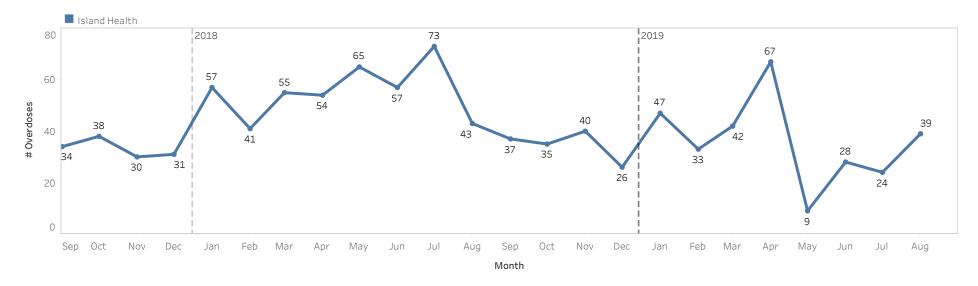
 $<sup>\</sup>hbox{*Campbell River opens from 9:00AM to 8:00PM each Wednesday income assistance cheques are issued} \\$ 



## Supervised Consumption Services (SCS) & Overdose Prevention Services (OPS) Overdoses

Figure 6 Number of Reported Overdoses Inside Supervised Consumption Services (SCS) Sites & Overdose Prevention Services (OPS) Sites by Month (all sites combined)

August 2019 and Previous 19 Months



**Table 4** Number of Overdoses **Inside** Supervised Consumption Services (SCS)
Sites & Overdose Prevention Services (OPS) Sites
August 2019, Year to Date, and Overdoses to Date

August	Year to Date (2019)	Total Overdoses to Date
39	289	1,308

**Table 5** Gender and Age of Overdose Cases Inside Supervised Consumption Services (SCS) Sites & Overdose Prevention Services (OPS) Sites Year to Date (August 2019)

$\bigcirc$	$\bigcirc$	ń	Ť	Ϋ́
Male	Female	<19	19-39	40 +
191 (71%)	78 (29%)	7 (2%)	178 (62%)	103 (36%)



## BC Emergency Health Services (BCEHS)

Figure 7 Number of Overdoses Attended by BCEHS Paramedics June 2019 and Previous 23 Months

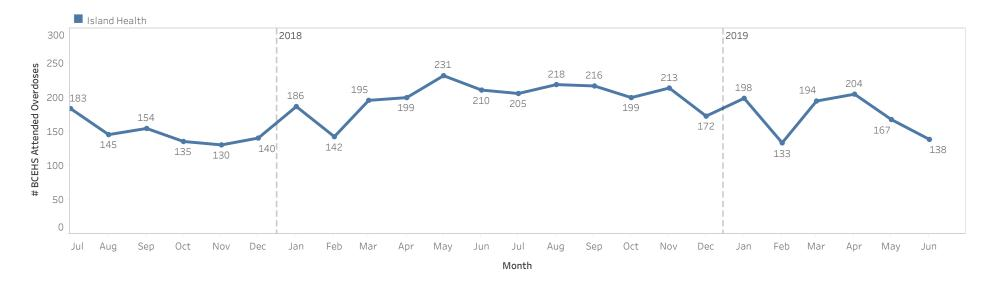
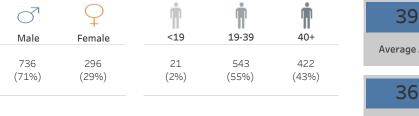


Figure 8 Location of Pick-Up by BCEHS Paramedics and Proportion Transported to EDs

Year to Date (June 2019) Year to Date (2019) Year to Date (2019) Private Residence 38% Public Space / Street 27% 394 12% Residental Institute (38% Other Building 640 Healthcare Facility (62%)Other Location Not Provided 0% 0% 10% 20% 30% 40% 50% No Yes % Overdoses

Table 6 Gender and Age of Overdose Cases Attended by BCEHS Paramedics Year to Date (June 2019)





# Take Home Naloxone (THN)

Figure 7 Number of THN Kits Distributed by Island Health and Health Service Delivery Area (HSDA) March 2019 and Previous 23 Months



Figure 8 THN Sites by HSDA

New Active Sites in August 2019 (Total Active Sites to Date)

**Figure 9** Number of THN Kits Distributed by HSDA Kits Distributed in March 2019 (Total Kits to Date)





## Opioid Agonist Therapy (OAT)\*

Figure 10 Number of Active OAT Clients

August 2019 and Previous 23 Months

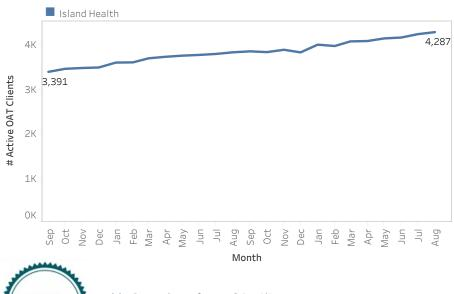






Figure 11 Number of Active OAT Prescribers

August 2019 and Previous 23 Months





Table 7 Number of New OAT Prescribers

Year to Date (2019) August 25 149

### Definitions:

Active OAT Clients have been dispensed an OAT that drug at least once in a given month.

New OAT Clients have been dispensed an OAT drug in a given month AND they have no prior PharmaNet record for that drug.

Active OAT Prescribers have at least one client who has filled an OAT prescription in a given month.

New OAT Prescribers have at least one client who has filled an OAT prescription in a given month AND the prescriber has not prescribed that drug type in the past.

<sup>\*</sup>Methadone, buprenorphine/naloxone and sustained release oral morphine, diacetylmorphine, and hydromorphone



## Notes on Data Sources



#### Coroners Service

• Illicit drug toxicity deaths (terminology as used by the BC Coroners Service Report) reported by the Coroner include overdoses involving street drugs (heroin, cocaine, MDMA, methamphetamine, etc.), medications not prescribed to the deceased, combinations of the above, with prescribed medications, and those overdoses where the origin of the drug is unknown. Both open and closed cases are included. The BC Coroners Service report can be found here:

https://www2.gov.bc.ca/gov/content/life-events/death/coroners-service/statistical-reports

• Location descriptions for Figure 2 (Page 2). **Private Residence** - Driveways, garages, trailer homes, retirement/senior residence, and private residence; **Other Residence** - Hotels, motels, rooming houses, halfway homes, safe house and social housing; **Other Inside** - Facilities, occupational sites, public buildings and businesses; and **Outside** - Vehicles, streets, sidewalks, parking lots, public parks, wooded areas and campgrounds; **Medical Facility** - Hospital, hospital: emergency, and specialized care: mental.



### Emergency Departments (ED)

- Figure 3 includes both Cerner FirstNet and Non-FirstNet facilities (13 sites).
- Table 2 and figure 4 include Cerner FirstNet facilities only (8 sites). Overdoses for Cerner FirstNet sites are identified using a syndromic surveillance algorithm. The algorithm is based on key word searches within the Chief Complaint/Mechanism of Injury, CEDIS Presenting Complaint or Visit Reason data fields.
- Cerner FirstNet facilities are as follows: Campbell River Hospital, Cowichan District Hospital, Comox Valley Hospital, Nanaimo Regional General Hospital, Royal Jubilee Hospital, Saanich Peninsula Hospital, Victoria General Hospital, and West Coast General Hospital.



### Supervised Consumption Services (SCS) and Overdose Prevention Services (OPS)

- Visits and overdoses are reported by Supervised Consumption Services (SCS) sites and Overdose Prevention Services (OPS) sites on a weekly basis.
- Days and hours of operation vary across the 9 sites in operation. The Harbour opened June 18, 2018. Our Place closed July 6, 2018.



### BC Emergency Health Services (BCEHS)

- BCCDC provides data on ambulance attended illegal drug overdose events as recorded in the BC Ambulance Service PCR data with paramedic information suggesting illegal drug overdose. There is an inherent data entry delay by several months. Most recent month shown may be an underestimate.
- The case definition was revised May 2019: In PCIS, overdose cases are identified based on naloxone administration OR paramedic impression codes 'Recreational Drug Overdose' AND CARDs 9 [cardiac or respiratory arrest], 23 [overdose/ingestion poisoning], 26 [sick] or 31 [unconscious]), OR impression code: 'Cardiac Arrest: Treated' AND CARD 23 [overdose/ingestion poisoning]. In SIREN, overdose cases are identified based on naloxone administration OR impression code: 'Opioid Related', 'Opioid Related', Overdose', OR impression code: 'Cardiac Arrest' AND CARD 23 [overdose/ingestion poisoning].



### Take Home Naloxone (THN)

- The Provinvial Take Home Naloxone program began in August, 2012
- A site is considered active if registered in and approved by the BC Naloxone Program. Sites are excluded from the count if designated as inactive by the program or if the site closes permanently for other reasons.
- THN sites are expected to return distribution records on a regular basis. Distribution numbers represent the number of kits distributed according to records returned by THN sites.



#### Opioid Agonist Therapy

- Data from PharmaNet (BC Ministry of Health) is used to monitor uptake of OAT in British Columbia
- New OAT Clients: A client has been dispensed a drug in a given month AND they have no prior PharmaNet record for that drug.
- Active OAT Clients: A client is considered to be on a particular OAT drug when they have been dispensed that drug at least once in a given month. Data represents clients who filled prescriptions, not all clients who were written prescriptions.
- New OAT Prescribers: When at least one client has filled an OAT prescription in a given month AND the clinician has not prescribed that drug type in the past.
- Active OAT Prescribers: When at least one client has filled an OAT prescription in a given month.

For comparisons to other BC Regional Health Authorities see BC Centre for Disease Control Overdose Response Indicators: http://www.bccdc.ca/health-professionals/data-reports/overdose-response-indicators#THN