















Bristol Stool Chart

Type 1			<i>Separate hard dry lumps, like nuts, hard to pass</i>
Type 2			<i>Sausage-shaped but lumpy</i>
Type 3			<i>Like a sausage but with cracks on its surface</i>
Type 4			<i>Like a sausage or snake, smooth and soft</i>
Type 5			<i>Soft blobs with clear cut edges, passed easily</i>
Type 6			<i>Fluffy pieces with ragged edges, a mushy stool</i>
Type 7			<i>Entirely liquid and forms to the shape of the container holding it, no solid pieces</i>